PART K-01 ~ K-27

Diameter • Shielded O non-shielded Sensing Distance Sn mm Housing Material
Sensing Distance Sn mm
Housing Material
With LED O Without LED
Dimensions (Unit: mm)
Supply Voltage
Max. Ripple
No Load Current
Output Voltage/Load Resistor Output Current/Load Resistor
Linearity
Repeat Accuracy
Ambient Temperature
Temperature Drift
Short Circuit Protection
Reverse Polarity Protection
Protection Degree Output Signal
Switch Frequency Max.
Time Delay Before Availability
EMC
Shock / Vibration
Material Active Face
Characteristics
1
Inductive Voltage Output
Inductive Current Output
Inductive Current Output Inductive Voltage & Current output
Inductive Current Output
Inductive Current Output Inductive Voltage & Current output Capacitive Voltage Output
Inductive Current Output Inductive Voltage & Current output Capacitive Voltage Output Capacitive Current output Capacitive Voltage & Current Output
Inductive Current Output Inductive Voltage & Current output Capacitive Voltage Output Capacitive Current output
Inductive Current Output Inductive Voltage & Current output Capacitive Voltage Output Capacitive Current output Capacitive Voltage & Current Output
Inductive Current Output Inductive Voltage & Current output Capacitive Voltage Output Capacitive Current output Capacitive Voltage & Current Output
Inductive Current Output Inductive Voltage & Current output Capacitive Voltage Output Capacitive Current output Capacitive Voltage & Current Output Remark
Inductive Current Output Inductive Voltage & Current output Capacitive Voltage Output Capacitive Current output Capacitive Voltage & Current Output

ANALOG SENSORS

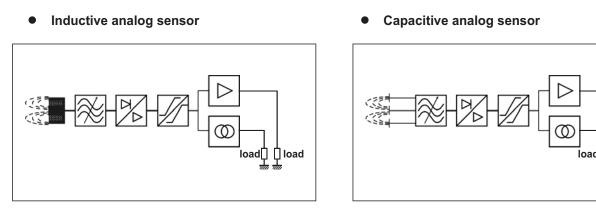
Features

- Analog sensors give a signal output which is proportional to sensing distance.
- Analog sensors give both a voltage signal 0-10V, and current signal 0-20mA.

General

• Analog sensors may be used for distance, thinkness control of conveyor belts, detection of uneveness, positioning, continuous level-control, max-control with variable hysteresis as well as for counting and control, to name but a few, they are particularly suited for use in measuring techniques and control systems and are PLC-compatible.

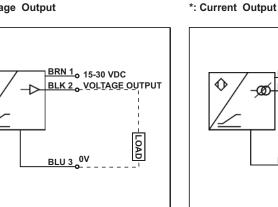
In common with capacitive and inductive sensors the analog sensor also consists of a transistor oscillator. The oscillator current will be influenced by the approach of metals and electric conductive media to the inductive analog sensors or by metals and all non-metals.

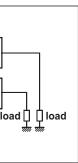


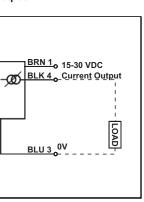
Control Output

The measured signal will give a voltage output of 0-10V to a load of >4.7 Ω K or a current output of 0-20mA to a load of 0-200 Ω . The control outputs of the analog sensor are short circuit proof.

*: Current and Voltage Output *: Voltage Output BRN 1 0 15-30 VDC \diamond \diamond BLK 2 VOLTAGE OUTPUT -D CURRENT OUTPUT WHT 4 LOAD BLU 3 OV BLU 3 OV





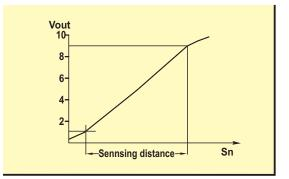


BLU 3 0V

ANALOG SENSORS

Measurement Range

The measurement range determines over which sensing range a proportional output signal can be given. The measurement range is shown for operation of the analog sensor with a mild steel(ST 37) actuator. The sides of this actuator are equal in length to the diameter of the sensor being utilized. Actuation of an analog sensor with metals other than mild steel will result in a reduced measurement range.



Linearity

The linearity error of the output characteristic shows the deviation from an ideal straight line between starting and ending values. The linearity is expressed as a percentage error of the measured range final value.

Reproduceability/Resolution

The reproduceability is the deviation between consecutive measurements when the same measurement point is utilized repeatedly. The reproduceability is referenced to constant temperature and supply voltage conditions.

Temperature Error

The temperature error gives the deviation of the output signal with a constant sensing distance but with varying ambient temperatures. The temperature error is expressed as a percentage of the final value.

Output Characteristic Graph for Non-ferrous Metals

The standard sensing object is iron. Note the use of non-ferrous metals may alter the characteristic. Special sensors for non-ferrous metals are also available. For more information please contact factory.

